


Cut and colour these cameras and image devices.

Activity: Guess who?

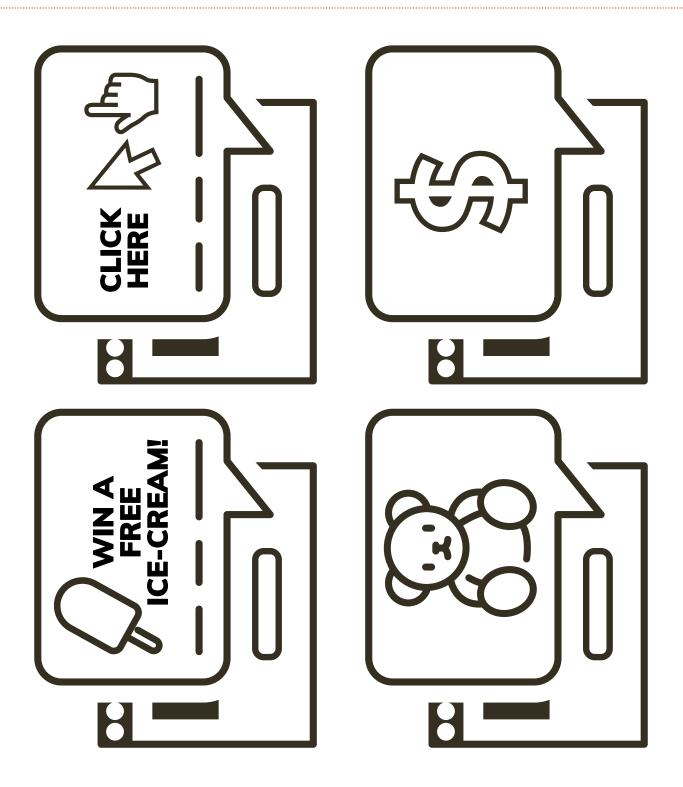








Cut and colour these pop-ups and use them in your play.











Complete this plan with visual images and put it in a place where everyone can see.

Activity: Create a pre-school technology plan

When		
Who		
Where		
What technology		







Activity: Create a pre-school technology plan

































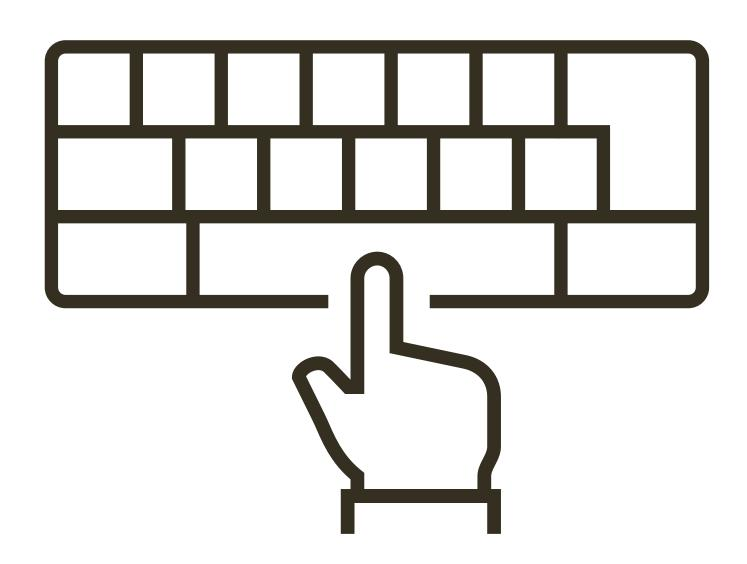






Cut and colour this keyboard and put it in your home corner.

Activity: Connected home corner





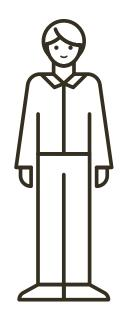







Cut and colour the people who can help you.

Activity: Who can help?



















police officer

doctor

grandparent

friend

brother

sister

mum

dad



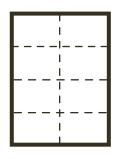


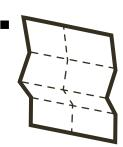




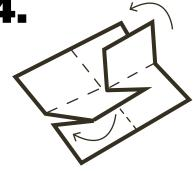
Instructions for creating an 8-page book.

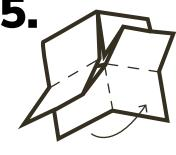
Activity: Book corner

















Fold



Page edges

Folding Instructions

- 1. Start with front page at top left
- 2. Fold in halves
- 3. Cut at dotted line in center
- 4. Fold to opposite ends
- 5. Fold in half vertically
- 6. Fold in half horizontally
- 7. Done!

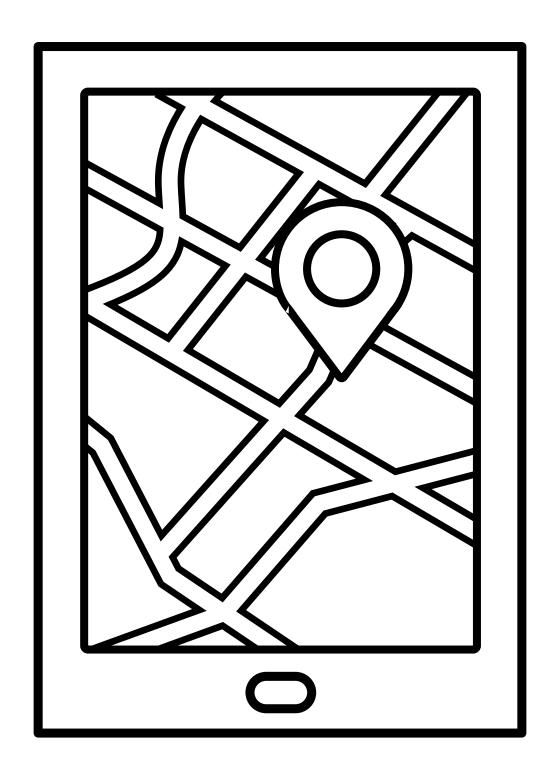






Cut and colour this online map and use it in your play.

Activity: GPS, navigation and tracking












Cut and colour these emoticons and use in your activity.

Activity: How do I feel when...










Cut and colour this smartphone and add apps.












Cut and colour this tablet and add apps.









Cut and colour these apps and add to paper devices.
































Cut and colour these and use in your play.



























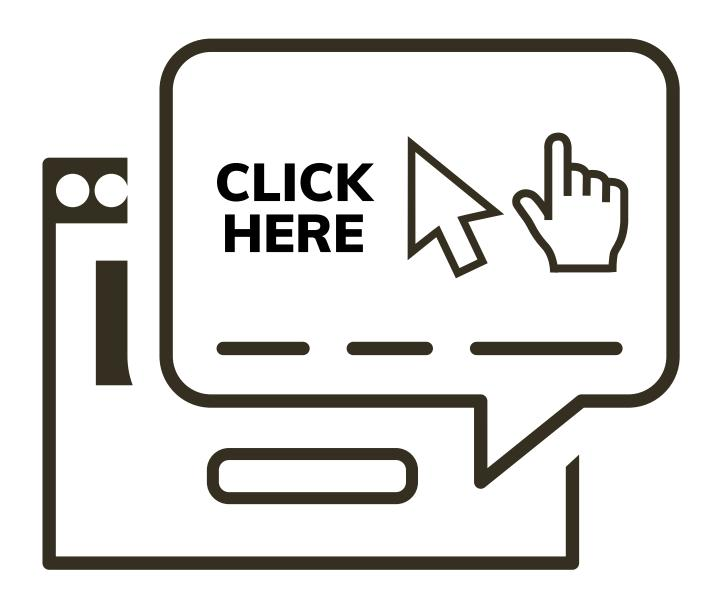




































Emoticons to cut out and use in your activity.





